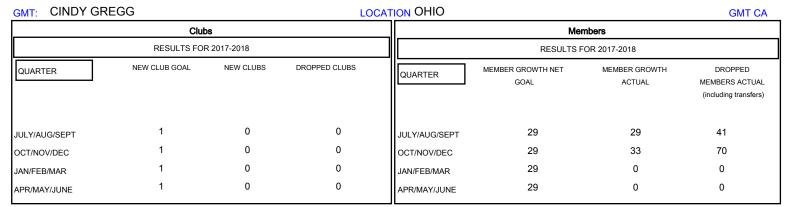
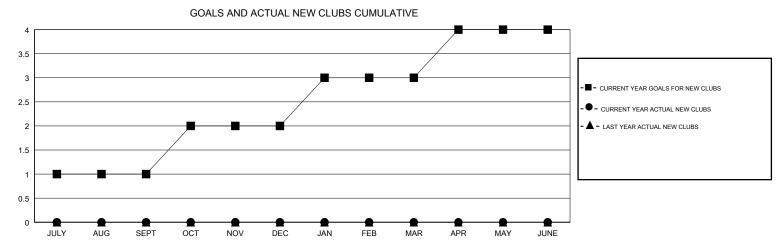


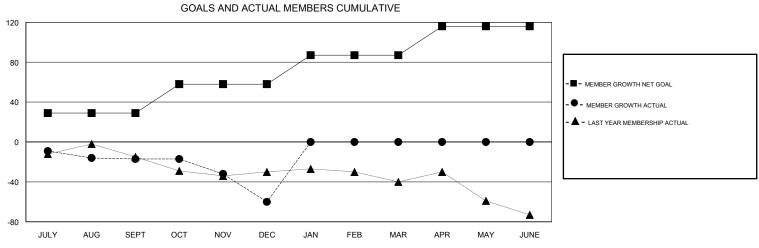
MONTHLY MEMBERSHIP PROGRESS REPORT

District 13 OH5

Results as of: 12/31/2017







DROPPED CLUBS: 0 DROPPED MEMBERS		20 CLUBS OF 56 ADDED 1 OR MORE NEW MEMBERS	GENDER DISTRIBUTION MALE 1,189 (75.11%) FEMALE 394 (24.89%) Women Percentage Fiscal Year Goal: 27%	
DECEASED	12	CLICK HERE FOR CUMULATIVE MEMBERSHIP DATA	TOTAL FAMILY UNIT MEMBERS	195
CLUB CANCELLED OTHER	0 99		FAMILY MEMBERS PAYING HALF DUES	98
TOTAL	111			